NEWSLETTER

For More Info: www.dosm.gov.my



DOSM/BIPD/9.2021/Series 49

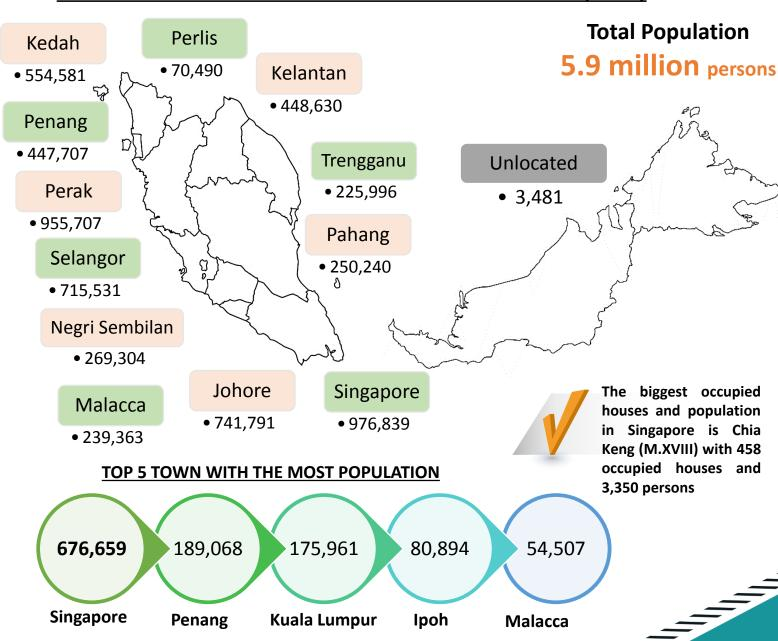
MALAYA A REPORT ON THE 1947 CENSUS OF POPULATION



https://statsdigital.stats.gov.my/

"As an effort to preserve the available statistical reports and publication as the national treasure, the Department has implemented DOSM Digitisation Modernisation".

TOTAL ALL COMMUNITY IN FEDERATION OF MALAYA (1947)

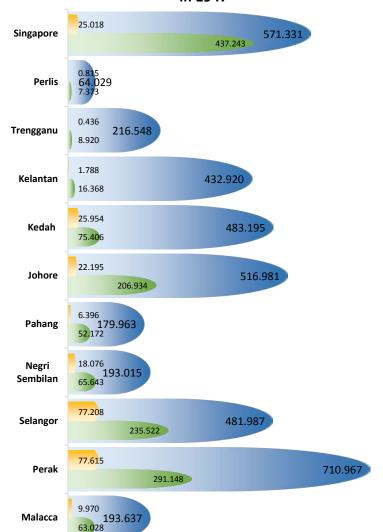






ENUMERATED IN THE TERRITORY

Total Population born in Federation of Malaya in 1947



The state with the highest Malay population was Perak (710,967 people), the largest Chinese population was Singapore (437,243 people) while the largest Indian population was Perak (77,615 people).

344.487

Indian

Chinese

33.041

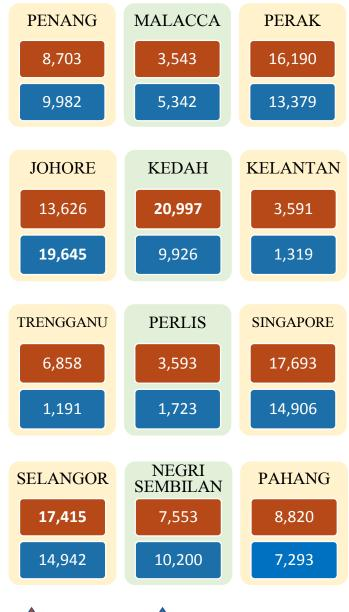
173.261

Malay

Penang

*Per 1,000 peoples

NUMBER OF PEOPLE BORN ELSEWHERE IN MALAYA BUT ENUMERATED IN THE TERRITORY



State of Kedah recorded the highest number of people born elsewhere in Malaya enumerated in the territory with 20,997 peoples.

Malay

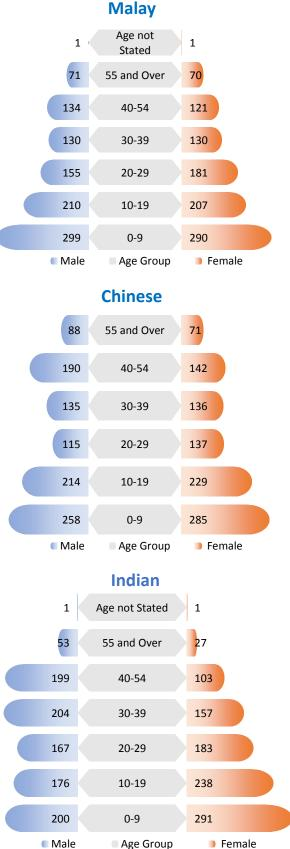




Locally - Born Chinese



AGE DISTRIBUTION: FEDERATION OF MALAYA (Year 1947)



Federation of Malaya



The population aged 0 - 9 years was the largest age group in the Federation of Malaya with a distribution of 261 males and 291 females per 1,000 people. Meanwhile, the population aged 55 and above is the lowest population.

The population distribution patterns for the three races in the Federation of Malaya are the same. The only difference was observed in ethnic Chinese with the age group of 20 - 29 years where only 115 men and 137 women as compared to Malay and Indian.



Age Distribution as per 1,000 persons





